Sound Transit Update

Everett City Council 4/21/21



Presentation Overview

Discussion of Sound Transit with a focus on:

- Powering Progress: Preview new service openings between 2021-2024
- Everett Link Extension
- 2021 Realignment Process



Photo: Everett Station



^{*}All project delivery dates currently under review due to the Board realignment process.

ST3 – A Regional Investment

116-mile network across the Puget Sound

 28 light rail stations under construction throughout the region, opening in stages between 2021–2024.





Currently under construction

Light rail extensions

- Northgate (3 stations, opening Oct. 2, 2021)
- Hilltop Tacoma (6 stations, 2022)
- East Link (10 stations, 2023)
- Lynnwood (4 stations, 2024)
- Federal Way (3 stations, 2024)
- Downtown Redmond (2 stations, 2024)

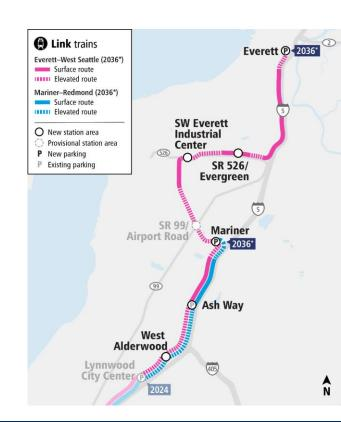


Photo: An ST bus passing under the future light rail tracks at the Lynnwood City Center Station at the Lynnwood Transit Center.

Everett Link Extension

ST3 Representative Project

- Length: 16 miles
- **Stations:** 6 (2 parking facilities), plus 1 provisional (unfunded) station
- Operations & Maintenance Facility
- **Daily Project Riders:** 37,000-45,000 (2040)
- Start of Service (ST3 Plan): 2036





^{*}All project delivery dates currently under review due to the Board realignment process.

Operations and Maintenance Facility North

Facility supports Everett Link and system-wide expansion needs

- Critical facility to store and maintain the trains
- Managed as a single project with EVLE
- Capacity: 150+ light rail vehicles
- **Opening (ST3 Plan):** 2032



Photo: Central OMF (existing)



^{*}All project delivery dates currently under review due to the Board realignment process.

Looking ahead

Phase 1 of Alternatives Development

 Everett Link Extension Alternatives Development kicked off on 4/19

Project development steps

 Initial Interagency Group meetings and community and stakeholder outreach ongoing

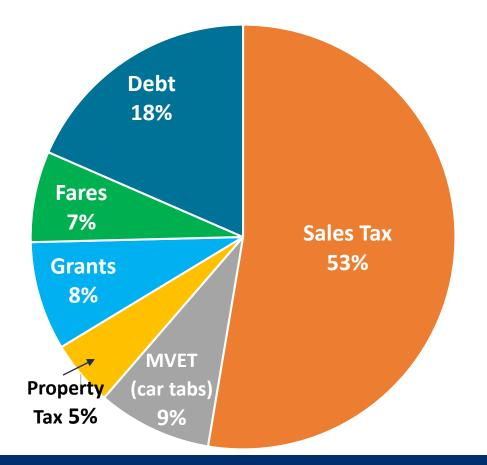


Photo: One of the 152 new Link vehicles manufactured by Siemens Mobility



Revenue sources

- Tax revenues fund 66%.
- Debt funds 18%.
- Grants fund 8%.
- Fares fund 7%.



Financial Changes

Current 25-year capital program runs 2016-2041

• Lower revenue: Lower sales tax, motor vehicle excise, and rental car taxes due to recession.

 Higher costs: Construction costs remain at record levels due to continued growth in property values and hot construction market.

System expansion projects

North/Central Corridor

Northgate Link Lynnwood Link

SR 522/NE 145th BRT

NE 130th St. Infill Station

Everett Link

OMF North

Sounder North Parking/Access

West Seattle Link

Ballard Link & 2nd Tunnel

Graham St & BAR Infill Stations

East Corridor

East Link

Downtown Redmond Link
OMF East

BRT Maintenance Base

I-405 BRT

Issaquah-S Kirkland Link

N Sammamish P&R

South Corridor

Hilltop Tacoma Link Federal Way Link Puyallup Access

Tacoma Dome Link

OMF South

Sumner Access

Auburn Access

Kent Access

S Tacoma Access

Lakewood Access

Sounder Maintenance Base

Sounder Platform Extensions

Sounder South Added Trips

ST3 Sounder Access Program

DuPont Sounder Extension

TCC Tacoma Link

Bus Reliability

Madison BRT SR-7/Pacific BRT

Bus-on-Shoulder RapidRide C/D

Baselined

(not subject to realignment)



Realignment tools available to Sound Transit

- Cutting costs through reduced project scope, suspending or canceling projects, etc.
- Raising new revenues through issuing higher debt or seeking additional state or federal funding.
- Delaying or phasing projects to spread costs over time and keep total agency debt within current legal limits.

Federal Government Relief Funds

Recent additional funding

- American Rescue Plan (ARP)
- Coronavirus Response and Relief Supplemental Appropriations Act (CRRSAA)
- Coronavirus Aid, Relief and Economic Security (CARES) Act

Federal Look Ahead

- Requested continued support for Federal Transit
 Administration's (FTA) Capital Investment Grant (CIG)
 program
- Senators Murray and Cantwell introduced legislation
 (S.837) that could increase federal funding for our Full
 Funding Grant Agreement (FFGA) projects by 30% based
 on total project costs.
- Monitoring closely and working diligently to maintain a strong federal partnership.

Input opportunity

In response to an affordability gap, the Sound Transit Board is considering changes to schedules and plans for transit expansions that are not yet under construction.

Visit <u>soundtransit.org/RealignmentPriorities</u> to share your thoughts before April 30!

The website and survey are translated in Traditional Chinese, Korean, Russian, Tagalog, Spanish and Vietnamese

Next steps

Anticipated realignment work through July

Ongoing public engagement

April Discuss affordability gap update

May Discuss Board priorities


June Develop realignment plan(s)

July Consider potential action to adopt realignment plan(s)

The Sound Transit Jobs Story

Creating opportunities and building a diverse workforce

- Projects now under construction have employed 19,982 workers to date
- 12.2 million labor hours and \$558 million in wages so far
- Approximately 50 million labor hours remaining for voter-approved projects
- People of color performed 30% of work 2016-2020
- 7.5% women workers, compared to ~3% nationally





Thank you.



soundtransit.org





